

EMPHASIS COLLECTION



# **EMPHASIS**



### REFINED DESKING GEOMETRY



## CLEARLY DEFINED

The EMPHASIS collection embodies the design and manufacturing philosophy of William Hands; architectural aesthetic, considered proportions, clearly defined linear forms and beautifully refined signature details. Hand-crafted from the finest, sustainable natural veneers and solid timbers, expertly selected and finished to the highest possible standards.

EMPHASIS is the culmination of an extensive dialogue between design and development. An initiative born out of the ever present requirement to provide high quality, considered Executive workplace furniture with an understated universal appeal from a British furniture maker.

### William Hands

Our process starts with a single sheet of white paper, every mark a statement, every thought witnessed, every stroke adding meaning to a moment in time.

Our ideology and passion for creating the highest quality pieces of furniture demands that we only select the finest materials, meticulously crafting our products without compromise.

Founded in 1906 William Hands reputation for excellence is the result of exceptional service, craftsmanship and design. Manufacturing from the original site on which the company was founded, William Hands is a symbol of the success and evolution of the British furniture industry.





Using a darker palette of materials; quarter-cut slip-matched American Black Walnut, satin black lacquer and opaque black glass surfaces; EMPHASIS creates an environment that inspires confidence and respect.

Horizontal grain directions elongate the linear forms while the dynamic change in levels and depth invite the eye to appreciate the vista from all angles.





# EMPHASIS EXECUTIVE SUITE



The split level signature aesthetic of EMPHASIS desks can be suitably adapted to create a single level working platform. This is of particular benefit when multiple documents are often laid out for quick and easy reference.

When opting for a single level configuration the dynamics of the desk are altered by justifying the end of the desk-top with the back edge of the low level storage element. A flush return edge is created allowing desks to sit comfortably against an interior wall.





# EMPHASIS MANAGERIAL SUITE



Approachability and the need for collaboration are equally important. EMPHASIS desks support these principles via their inviting open form and generous working surfaces. Co-ordinating storage elements offer a practical and stunning backdrop to


the main work and meeting component. Soft close doors and drawers enhance the feeling of refinement, while horizontal grain directions on the front elevation elongate the proportions of each piece.





A monochrome palette of contrasting lacquer and glass elements provide definition and a sharp backdrop against which the beautiful, natural timber elements can be admired. Hidden standard to the contrasting lack are available with two desk are supplied with a horizontal cable management beam under the front edge of the desk top. This structure can be specified to co-ordinate





## EMPHASIS OPEN PLAN




When EMPHASIS desks are employed in their most pure form and finished in a palette of lighter materials, they serve to create a dynamic open plan setting where creativity and productivity can flourish.

Desk return elements offer users the opportunity to have variation in height, configuration and functionality while comprehensively housing IT equipment and the user's essential workspace media.

Under desk returns and credenzas are offered in multiple combinations of materials and finishes; allowing them to be specified in a variety of styles to dovetail with the desired environment aesthetic and design intent.




# EMPHASIS ON LOCATION






# EMPHASIS ON LOCATION







- 1. London Financial Institution.
- 2. Overfinch, London
- 3. Cross Ocean Partners, London
- 4. Overfinch, London
- 5. Cross Ocean Partners, London
- 6. Oxford Institute, Architect: Zaha Hadid
- 7. Laing O'Rourke, London

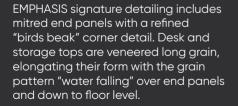


22 2

## **EMPHASIS**

#### **FEATURES**





Flush fitting "soft close" surface mounted access panels gracefully open to reveal IT, data and power connections.

concealed within the thickness of the end panels or via the under destroyed storage returns through the CPU

The integration of IT and other user defined services has been carefully considered to ensure there is no compromise to the clean lines of the EMPHASIS collection.

24

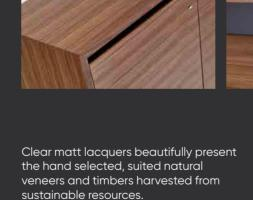
Flush fitting, linear cable access ports with matched grain allow access through the main work top without compromising the clean aesthetic.

Cable access to the desk top is facilitated in two ways. Either behind flush fitting vertical cable risers concealed within the thickness of the end panels or via the under desk storage returns through the CPU cupboard located directly under the desk top. Both offer an elegant solution to cable management.

IT integration packs are available for all storage units with ventilation and multi-point cable access catered for.

EMPHASIS desks are supported by a sharp and concise blend of complementary elements; with credenza cabinets and elegant console tables affording the opportunity to create a statement piece environment.

EMPHASIS pedestals are available as freestanding components or built into the under desk storage returns. Available with various internals for housing the users media and essentials, styled to co-ordinate perfectly with the other elements within the collection.



The PRECEPT executive seating collection synergises perfectly with the EMPHASIS range; designed to offer premium comfort with a contemporary style edge. Available in a wide selection of styles and proportions and upholstered in the finest fabrics and hides it combines with EMPHASIS to deliver a premium working environment that truly inspires.

FSC® Trademark ©1996
Forest Stewardship Council® A.C.
Certificate Reg. No. TT-COC-001739
The FSC logo assigned to office furniture produced by William Hands of Wycombe identifies products which contain wood from well managed forests independently certified in accordance with the rules of the Forest Stewardship Council A.C.















25

